





Student Main Interface on Kalemon Online School Overview

*** *** ***





The platform of *Kalemon Online School* ensures the care given to students, as they are the core target of education. Main tasks of teachers, pedagogical supervisors, and school administration are to deliver information for students in the easiest ways and methods. In addition, these tasks include the tackling of any obstacles that may face the students .during learning in the classrooms



If you did not try Kalemon Online School yet, you can get to know its characteristics and benefits

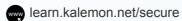
now.

Log in here for a trial

You can also watch a video for a step-by-step explanation of the main student interface on Kalemon Online School.











The student interface in *Kalemon Online School* was designed to suit all students in activities, tasks, tests, and in their interaction with the interactive multi-component subjects (audio tracks – videos – texts – educational games). In addition, this interface was prepared to guarantee the educational progress and achievement of educational targets.

First, log in to your account on our website: www.Kalemon.net then click on products(1) then choose Kalemon Online School(2) :Then click on «Join Kalemon Online School» (3) in order to type the (username(4) – password(5)) you received from your school, then press Log In.









After logging into your account, you can preview the sections of your account in *Kalemon Online School*:

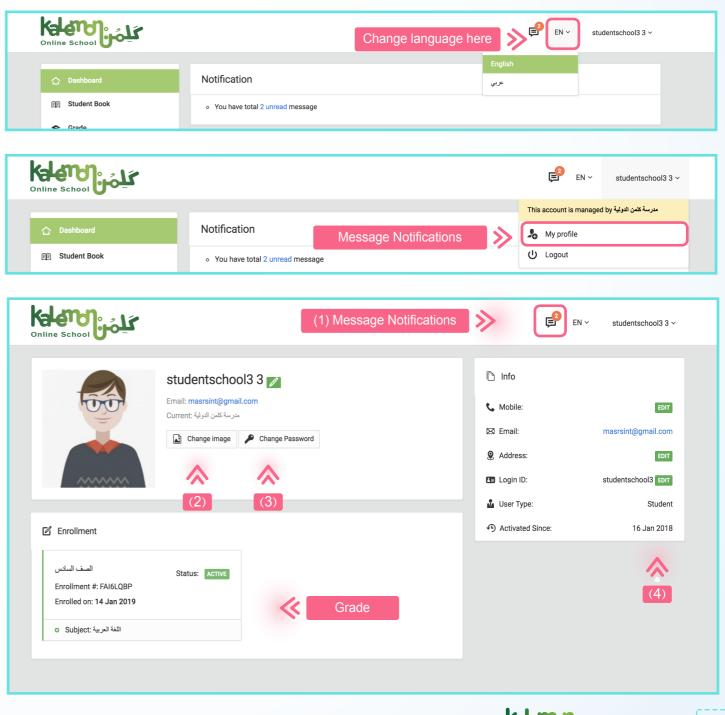
Dashboard

The dashboard includes the following elements:

Language button to change the Display Language.
 The platform supports both Arabic and English.

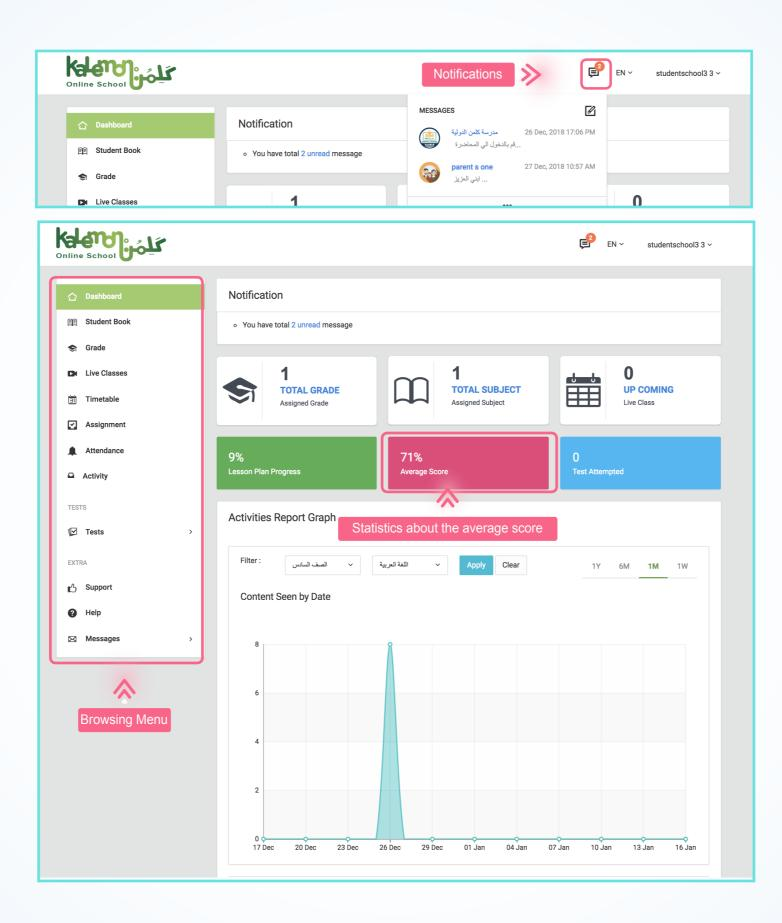
2 Student Profile.

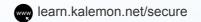
The platform moves to display the details of the profile where you can receive notifications (1), change image of your profile (2), change password (3), and view the activated since date of your profile (4), shown in this screenshot:









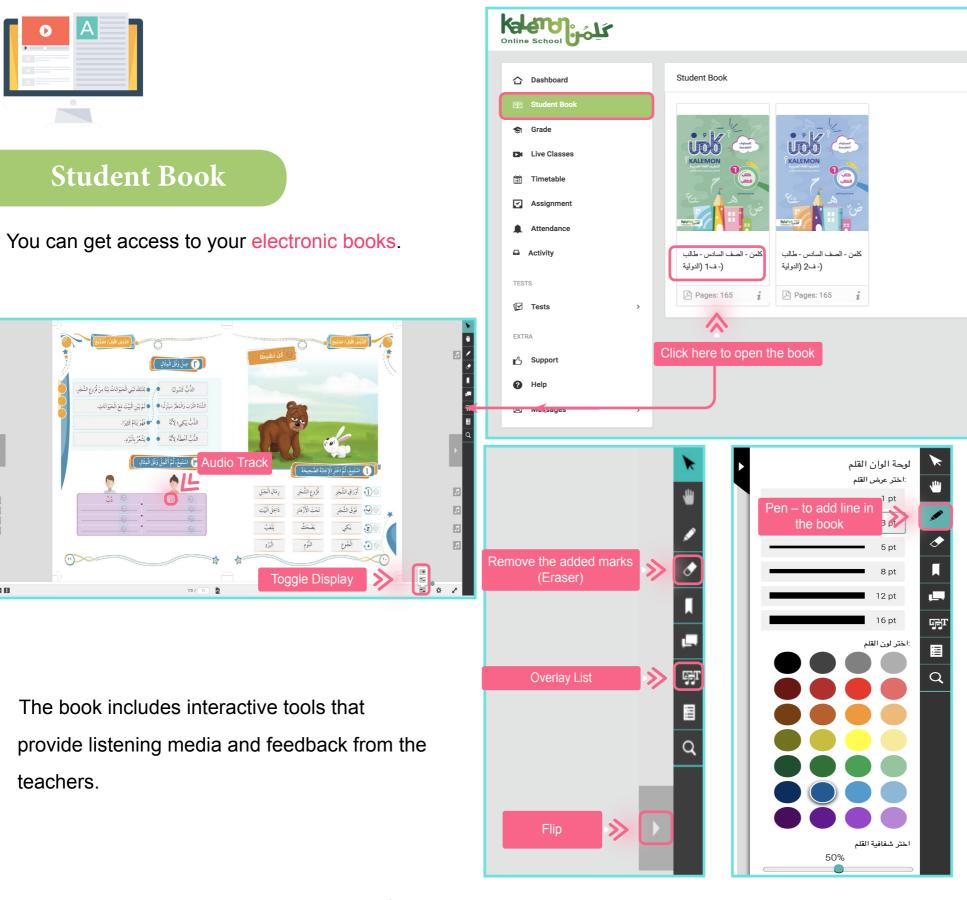






studentschool3 3 ~

EN ~



التعليقات : ترتيب حسب . الموقع Create/View Comment Threads \gg Add comment in the

0000

•







K

S

Ĺ

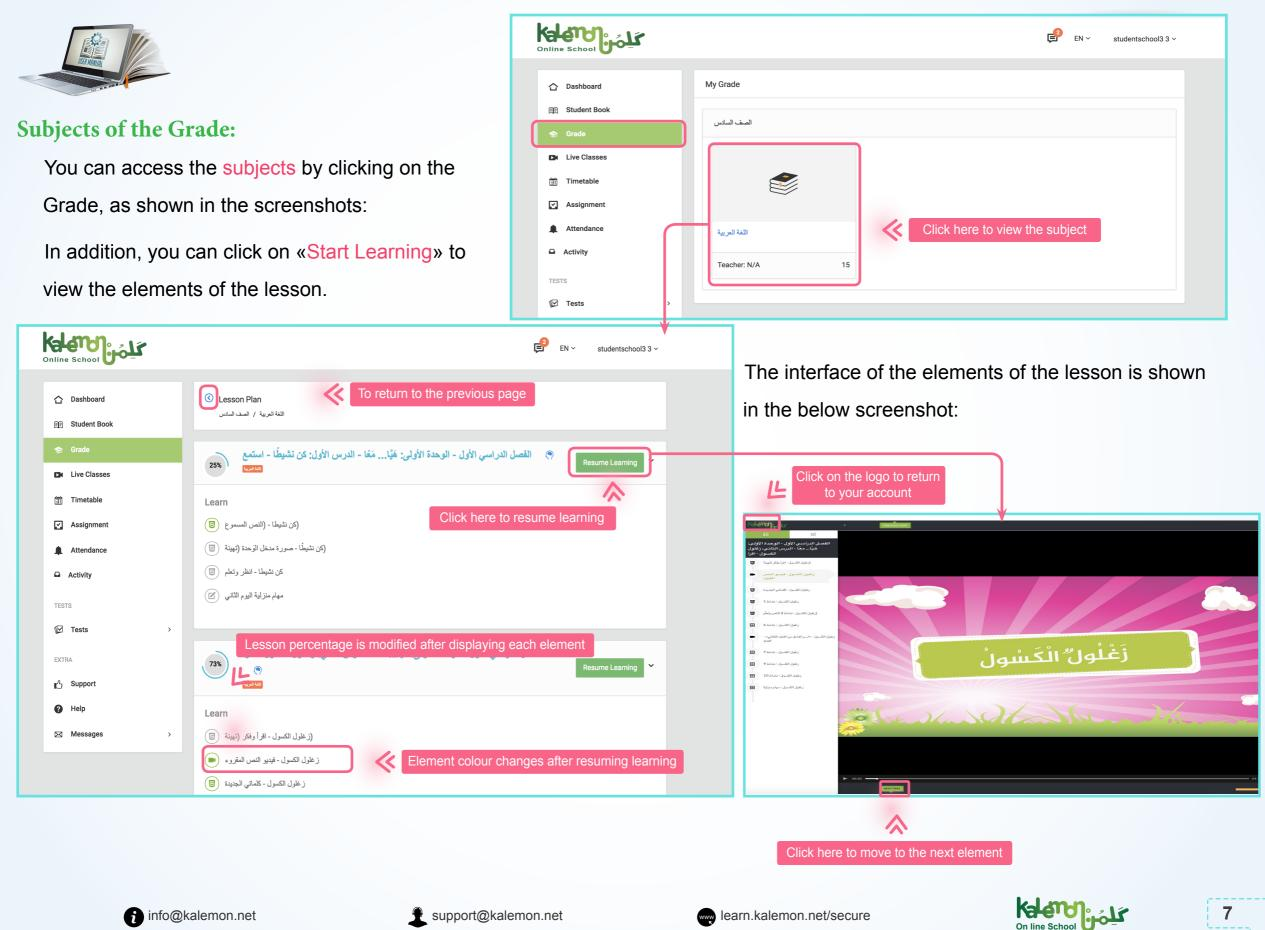
<u>ب</u>

FT

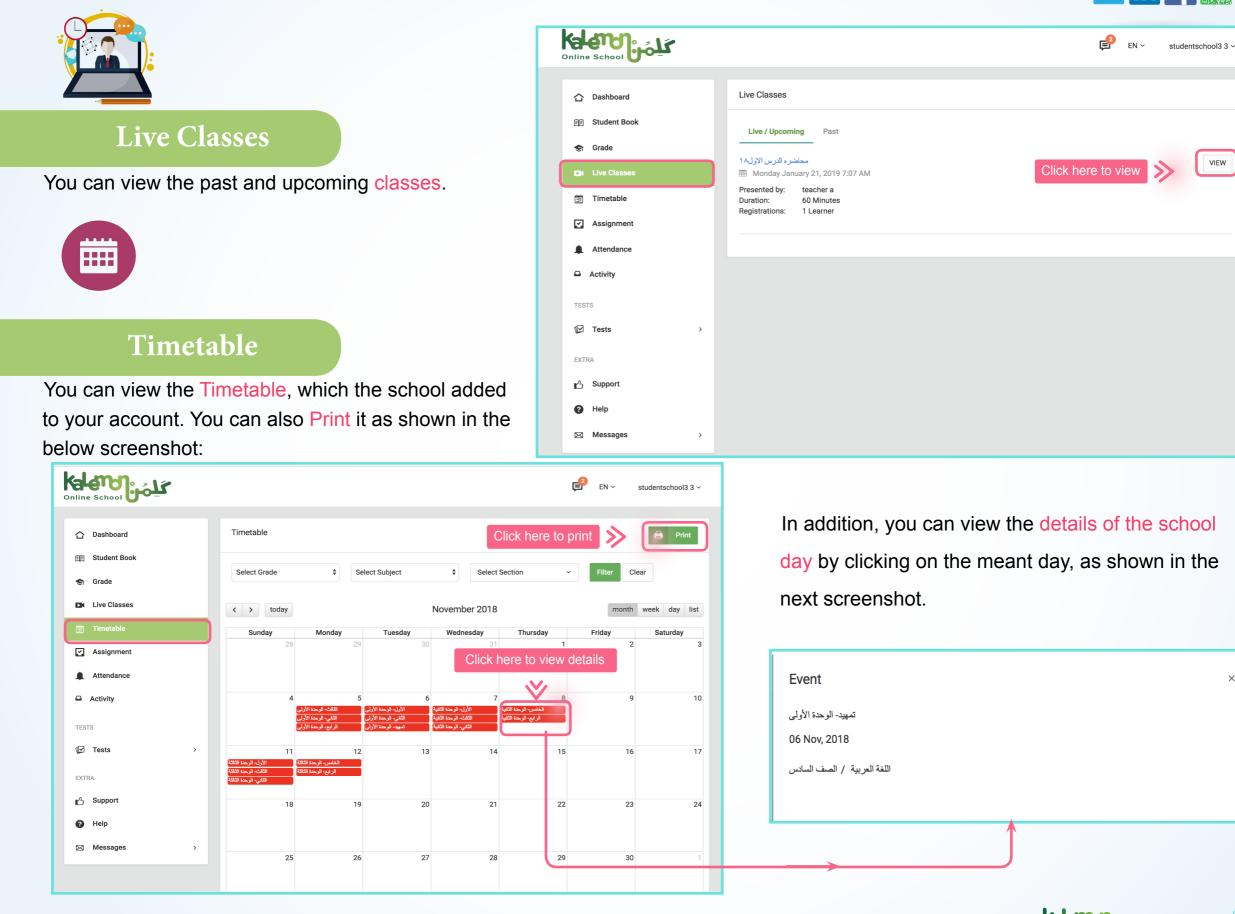
iiii

Q





y lin



info@kalemon.net

support@kalemon.net

www learn.kalemon.net/secure



 \times



逾≣	

☆ Dashboard

E Student Book

Live Classes

🗐 Timetable

Attendance

Activity

TESTS 🗹 Tests

EXTRA

🖞 Support Help

Messages

S Grade

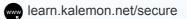
Assignments

In this section, you can view the assignment list assigned daily by the teachers. These assignments are classified according to «Title - Grade - Subject - Due Date - State - Marks». Marks will only be included in case the teachers checked the answers and registered your marks.

					<mark>€</mark> en ∽	studentschool3 3 🗸
ents can view the assignments y the teachers. These assified according to bject – Due Date – Status I only be included in hecked the answers and ks.	Image: Second Control Image: Dashboard Image: Student Book Image: Student Book	Assignments List Search: Click here to vie	لالله المحالي المحالي حدالي محالي المحالي محالي مح حدالي محالي	Subject 🗘 Du كاللغة العربية 25	e Date O Status Dec, 2018 Due Nov, 2018 Due	cel CSV PDF Marks C N/A N/A Previous 1 Next
	€ en ~	studentschool3 3 ~				
مهام يوميه للدرس الثالث ؟ 0 : 17 Nov, 2018		e Bubmit				
ن الدراسي الأول - الوحدة الأولى: هوًّا ممَّا - الدرس الرابع - اكتَب / اللغة العربية / الصف السادس	الفمر					
يمكنك تحميل الملف للاجابة Attachments	Click here to upload	»	J Homework a	ssianmer	nts can be	downloaded
# Type Name 1 PDF file_1840604919_1541506696.pdf				•		n on the right
		5	side, as indic	ated in th	ne below s	screenshot:

>

>







You can view Quizzes assigned by teachers. Moreover, you can view them by pressing Tests, then Quiz. In order to view the responses, press the button indicated in the below screenshot.

☆ Dashboard	Quiz				Filter ~				
印 Student Book									
😂 Grade	test FORMATIVE TEST								
► Live Classes	دة الأولى: فيَّا مَمَّا - الدرس الأول: كن نشيطًا - استمع Jan 21, 2019 23:50 PM – Jan 23		الصف السادس / اللغة ال			Click c	on View Detail	s to view the	details of the t
ゴ Timetable	NOT STARTED					indicat			
Assignment		6.00 Total Marks	3 Passing Marks	- Secured Marks	Result	Indicat	ed in the belo	w screensnot	[]
Attendance						_			
Activity	-تعليمات ۲-۲-۳					View R	esponses		
TESTS	first lesson SUMMATIVE TEST	-			**				Click her
🗹 Tests 🗸 🗸	الصف السادس / اللغة العربية 0ct 11, 2018 12:14 PM - 0ct 31		Click here to view	w responses	VIEW RESPONSES	S.No.	Date		Score
Placement Test	UCC 11, 2010 12:14 PM - UCC 31	, 2010 14:14 PM			VIEW RESPONSES		11 October 2018 12	2:58 PM	1 View D
Quiz	EXPIRED	1.00	0.5	1.00					
EXTRA		Total Marks	Passing Marks	Secured Marks	Result	2	11 October 2018 12	2:58 PM	0 View D
心 Support	Answer								
Help								T T	
⊠ Messages >	2-Oct-2018 FORMATIVE TEST <i>الصف السادس / اللغة العربية</i>								
	المنف السادس (اللغة العربية Oct 02, 2018 12:57 PM - Oct 29	, 2018 15:57 PM			VIEW RESPON: ES				
	EXPIRED								
	and a state of the state	4.00	2	2.00	u 📫 👘				
dition, you can vie	ew the Detailed	Report.	Passing Marks	Secured Marks	Result	ssessment Report : firs	t lesson	Cut Score (50%) Corre	ectness (100%) Participation (0
Response : tober 2018 01:56 PM	ew the Detailed				Result	Ssessment Report : first You have pass the Quiz st lesson	t lesson	Cut Score (50%) Corre	ectness (100%) Participation (0
Response : tober 2018 01:56 PM tesponses	ew the Detailed	Report.			Result As: firs	You have pass the Quiz	t lesson	Cut Score (50%) Corre	
Response : ober 2018 01:56 PM esponses	ew the Detailed	Report.			Result As: firs	You have pass the Quiz	t lesson		
Response : ober 2018 01:56 PM esponses إمنتَمِغ إلَى النَّصِّ، ثُمَّ أَجِ لِمَاذَا تَجْمَعُ النَّمَلَةُ الْغِذَاءَ فِي الصَّنْفِ؟	ew the Detailed	Report.	Wrong (1) Skipped (0)		Result As: firs	You have pass the Quiz	t lesson		
Response : ober 2018 01:56 PM ESPONSES :استَمغ إِلَى التَّصِّ، ثُمْ أَجِد لِمَاذَا تَجْمَعُ النَّمَلُةُ الْجَذَاء فِي الصَيْفِ؟ YOUR ANSWER	ew the Detailed	Report.	Wrong (1) Skipped (0) Score		Result As: firs	You have pass the Quiz st lesson TOTAL SCORE		PERFORMANCE SUMMA	
Response : ober 2018 01:56 PM ESPONSES :استَمِعْ إِلَى التَّصِّ، ثُمْ أَحِدَا لِمَاذَا تَجْمَعُ السَّلَهُ الْعَدَاءَ فِي الصَّنْفِ؟ YOUR ANSWER	ew the Detailed	Report.	Wrong (1) Skipped (0)		Result As: firs	You have pass the Quiz st lesson TOTAL SCORE	00	PERFORMANCE SUMMA	RY
Response : ober 2018 01:56 PM ESPONSES :استَمِعْ إِلَى التَّصِّ، ثُمْ أَحِدَا لِمَاذَا تَجْمَعُ السَّلَهُ الْعَدَاءَ فِي الصَّنْفِ؟ YOUR ANSWER	ew the Detailed	Report.	Wrong (1) Skipped (0) Score		Result As: firs	You have pass the Quiz st lesson TOTAL SCORE		PERFORMANCE SUMMA	IRY
Response : bber 2018 01:56 PM ESPONSES :استَمَعْ إِلَى النَّصْنَ مُعَ أَجِ لِمَاذَا تَجْمَعُ النَّمْلَةُ الْجَذَاءَ فِي الصَّنْفِ؟ لِمَاذَا تَجْمَعُ النَّمْلَةُ الْجَذَاءَ فِي الصَّنْفِ؟	ew the Detailed	Report.	Wrong (1) Skipped (0) Score 0		Result As: firs	You have pass the Quiz st lesson TOTAL SCORE	00	PERFORMANCE SUMMA	RY
Response : ober 2018 01:56 PM ESPONSES :استَمَعْ إِنِّى النَّصَّ، ثُمَّ أَجِد يَمَاذَا تَجْمَعُ النَّمَلَةُ الْغَذَاءَ فِي الصَّيْفِ؟ YOUR ANSWER لتاكل في الشت	ew the Detailed	Report.	Wrong (1) Skipped (0) Score 0		Result As: firs	You have pass the Quiz st lesson TOTAL SCORE	00	PERFORMANCE SUMMA	RY
Response : ober 2018 01:56 PM ESPONSES المَنْذَا تَجْمَعُ النَّمْلَةُ الْغِذَاءَ فِي السَّنِفِ؟ لِمَاذَا تَجْمَعُ النَّمْلَةُ الْغِذَاءَ فِي السَّيْوِبِ؟ YOUR ANSWER Ticke ما تلكله في فصل الشتاء : Ticke ما تلكله في فصل الشتاء : Ticke ما تلكله في فصل الشتاء :		Report.	Wrong (1) Skipped (0) Score 0		Result	You have pass the Quiz st lesson TOTAL SCORE	00 00	PERFORMANCE SUMMA	RY ERCENTAGE 0.00%
Response : ober 2018 01:56 PM ESPONSES المَنْذَا تَجْمَعُ النَّمْلَةُ الْغِذَاءَ فِي السَّنِفِ؟ لِمَاذَا تَجْمَعُ النَّمْلَةُ الْغِذَاءَ فِي السَّيْوِبِ؟ YOUR ANSWER Ticke ما تلكله في فصل الشتاء : Ticke ما تلكله في فصل الشتاء : Ticke ما تلكله في فصل الشتاء :		Report.	Wrong (1) Skipped (0) Score 0		Result	You have pass the Quiz st lesson TOTAL SCORE	00 00	PERFORMANCE SUMMA	RY
Response : ober 2018 01:56 PM ESPONSES :استَمَعْ إِلَى التَّصَّ، ثُمْ أَخِدَا لِمَاذَا تَجْمَعُ السَّلَةُ الْخَذَاءَ فِي الصَّيْفِ؟ YOUR ANSWER DUR ANSWER Inter a 1728 في فصل الثناء : Trace a 1728 في فصل الثناء : Inter a 1728 في فصل الثناء : Trace a 1728 في الصُنْفِ؟		Report.	Wrong (1) Skipped (0) Score 0		Result	You have pass the Quiz st lesson TOTAL SCORE	00 00	PERFORMANCE SUMMA	RY ERCENTAGE 0.00%
Response : ober 2018 01:56 PM ESPONSES المَاذَا تَجْمَعُ النَّمَلَةُ الْفِذَاء فِي المَّرْفِبُ؟ لِمَاذَا تَجْمَعُ النَّمَلَةُ الْفِذَاء فِي المَّرْفِيَا؟ VOUR ANSWER التحد ما تلكله في فصل الشتاء : Trace ما تلكله في فصل الشتاء : Trace ما تلكله في فصل الشتاء : Trace ما تلكله في المُسْبَع المُمْلَةُ الْفِذَاعُ فِالسَّبْكِ الْمُتْلَعِيا YOUR ANSWER	CORRECT ANSWER	Report.	Wrong (1) Skipped (0)		Result	You have pass the Quiz st lesson TOTAL SCORE	00 00	PERFORMANCE SUMMA	RY ERCENTAGE 0.00%
Response : bber 2018 01:56 PM ESPONSES :استقيغ إلى اللصن، مُعَ أَجُدًا يَعْدَدُا تَجْعَعُ اللَّمْلَةُ الْغِذَاءَ فِي السَّيْفِ؟ YOUR ANSWER :استقيغ إلى اللَصن، مُعُ أَكْمِل الْفَرَاغَ بِالسَّيْبِ الْمُنْاسِ :استقيغ إلى اللَصن، مُعُ أَكْمِل الْفَرَاغَ بِالسَّيْبِ الْمُنْاسِ YOUR ANSWER YOUR ANSWER	· · · · · · · · · · · · · · · · · · ·	Report. (3)	Wrong (1) Skipped (0)		Result	You have pass the Quiz st lesson TOTAL SCORE	00 00	PERFORMANCE SUMMA	RY ERCENTAGE 0.00%
Response : ober 2018 01:56 PM ESPONSES :استَمَعْ إلَى النَّصَ، ثُمَ أَجُدًا يَعْدَدُا تَجْعَعُ النَّمْلَةُ الْغِذَاء فِي السَّيْفِ؟ YOUR ANSWER :استَمَعْ إلَى النَّصَ، ثُمُ أَكْمِل الْفَرَاغُ بِالسَّيْبِ الْمُنْطَعِي :استَمَعْ إلَى النَّصَ، ثُمُ أَكْمِل الْفَرَاغُ بِالسَّيْبِ الْمُنْطَعِي	CORRECT ANSWER تتود ما تأكله في فسل الثتاء	Report. (3)	Wrong (1) Skipped (0)		Result	You have pass the Quiz st lesson TOTAL SCORE	00 00	PERFORMANCE SUMMA	RY ERCENTAGE 0.00%
Response : tober 2018 01:56 PM tesponses إلى النُصنَ، ثُمَ أَجَد إلى النُصنَ، ثُمَ أَعَداتَ الْجَدَاتَ فِي السُّعْنِ YOUR ANSWER Tick of Difference Tick of Di	CORRECT ANSWER تتود ما تأكله في فسل الثتاء	Report. (3)	Wrong (1) Skipped (0)		Result	You have pass the Quiz st lesson TOTAL SCORE	00 00	PERFORMANCE SUMMA	RY ERCENTAGE 0.00%

⊻ in 🕇 🔛

Kalend

On line School

11



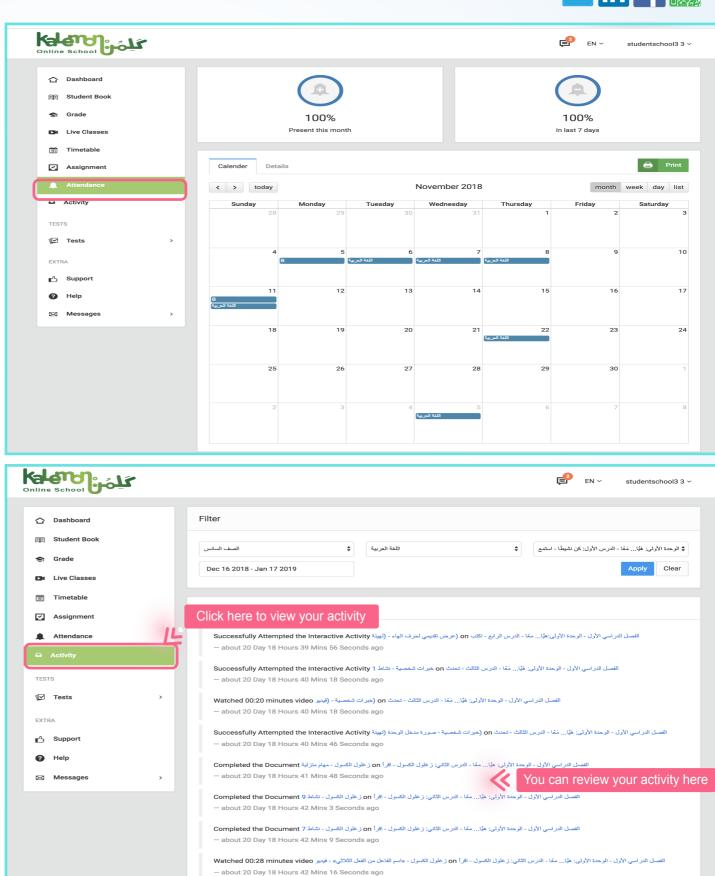
Attendance

In this section, you can view the Attendance Report and attendance percentage during a certain week or month.



Activity

This section enables you to view your Activity on your account, in addition to viewing the elements names and their display time. Display time affects the progress in the subject.



www learn.kalemon.net/secure



X http://www.	

Support

In this section, you will be able to communicate with support from Kalemon School. Click on Support and fill the form.

Dashboard		Support	
回 Student Book			
St Grade		Name :	Write a Name
Di Live Classes		Email :	Write an Email Address
		Message :	[Font -] Size -] B I U S ⊠- A- X, x*] = = = = ∞ ∞
Timetable			
-			
Attendance			
Activity			
TESTS			Write here
Tests	>		
EXTRA			
凸 Support		Click here	
Help			
🖂 Messages	>		





كامر: المعاد

☆ Dashboard

١

TESTS

EXTRA

Messages

This section enables you to view the incoming messages in your account's Inbox, as shown in the below screenshot.

To:

کائن			EN ~	studentschoo	13 3 ~
습 Dashboard		To Compose a message, click here	• ≫ (Compo	se
回到 Student Book	🗌 🚖 😡 parent	ن		27	=
😒 Grade				Dec	
Live Classes	مدرسة كلمن الدولية 👜 📩 🗌	webiner		26 Dec	≡
i Timetable	مدرسة كلمن الدولية	لغة عربية		08 Nov	=
Assignment	🗌 🏫 🙀 teacher	لغة العربية		07	=
Attendance	□ ☆ teacher	مهام البومية		Nov 06	_
Activity	C 🔄 🥳 teacher	مهم التوعي		Nov	=
TESTS	🗌 🏫 🔯 Teacher	Re: سوال		04 Oct	=
Tests >	🗌 🏫 🔯 Teacher	سۆال :Re		25 Feb	=
EXTRA			First Prev	1 Next	Last
டு Support					
Help					
🖂 Messages 🗸 🗸					
🗅 Inbox 🔽	Click here				
★ Starred 0					
🖌 Sent 💈					
Deleted					

E Student Boo Subject S Grade Message Body - Size - B I U S ⊠ - A - x₂ x² ≡ Ξ Ξ ■ ∞ ∞ Font Live Classes 🖾 Ø 🏛 🗮 🙂 Ω 🖷 🐼 Source Timetable Assignmen Attendance Activity V Tests L Support Help Click here to Send 🔊 Inbox 7 0 Starre 2 Sent 0 Deleted

This section enables you to Compose a message by typing the recipient's name. The platform suggests a list of teachers and students names. Then, you write the message and press Send, as indicated in the below screenshot:

You are now set to use your account on .Kalemon Online School



